

Product datasheet

Captair 391

Ductless filtering fume hoods

Safer to operate

- Erlab's advanced carbon filtration technology and/or HEPA/ULPA accommodates your specific needs
- Meets AFNOR NF X 15 211/ANSI Z9.5-2012 filtration efficiency standard (class 1 and 2)
- Sensors that detect filter break through of solvents, acids or formaldehyde
- Safety back up filter in case of main filter saturation.
- Continuous monitoring of Air face velocity.
- Erlab Safety Program: application analysis and validation, usage certification, filter change reminders.

Simpler to use

With Smart-Light, you can easily see that the hood is operating safely. Should the light pulse you are notified that:

- Containment has been compromised or,
- The filter has breakthrough or,
- There is a Fan failure

Flexibility

- The configurable filtration column will accommodate application changes.
- No ductwork needed. This allows you to move the hood anywhere.

Savings

- No ductwork cost
- Annual energy costs decreases significantly.
- Energy savings outweigh filter replacement costs.

Environment

- No dangerous chemical released into the atmosphere.
- Low energy consumption.



You get the highest level of filtration performance.

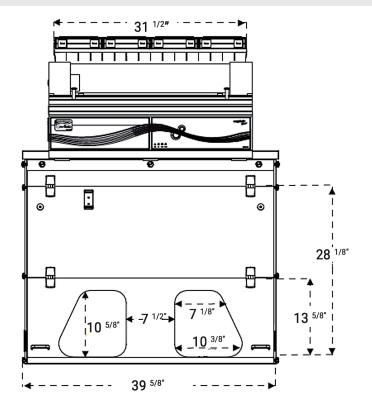


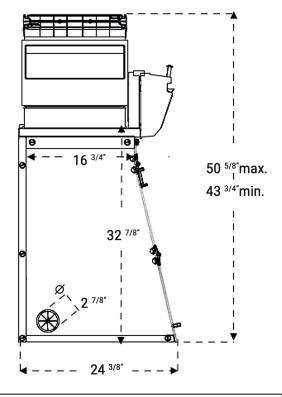
Smart-Light keeps you safe.





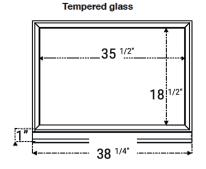




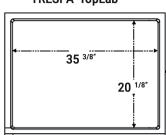


Heights according to the filtration column configuration		
Type 1C or 1P	43 3/4"	
Type 2C or 1P1C or 1C1P	47 ^{1/2} "	
Type 1P2C or 1P1C1P	50 ^{5/8} "	

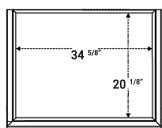
Please add 5 7/8" between the last filter and the ceiling to allow for good air recirculation and to replace filters easily.



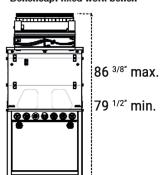
Work surfaces with built in spill tray TRESPA®TopLabPLUS



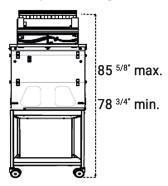
304 L stainless steel



Benchcap: fixed work bench

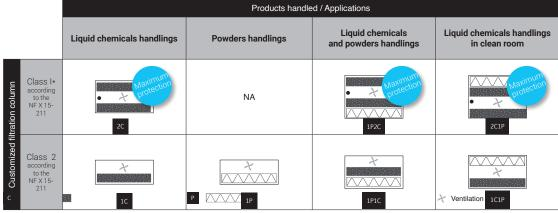


Mobicap: mobile rolling cart





Designed with you in mind: Our filtration column can be configured for your specific application requirements.



Available filters:

Carbon filtration for gases and vapours

AS:For organic vapours BE+:Polyvalent for acid + organic vapours F:For formaldehyde vapours K:For ammonia vapours

Particulate filtration for powders

HEPA H14.99.995 % efficiency filtration of particles over 0.1 μ m in size
ULPA U17.99.999995 % efficiency filtration of particles over 0.1 μ m in size

 Molecode
 Automatic alarm to detect a filtration fault

Safety Standards	AFNOR NF X 15-211:2009: France - BS 7989: England DIN 12 927:Germany - EN 1822:1998 (HEPA H14 & ULPA U17 Filters) - CE Marking	
Air Flow	220 m3/h - 129 CFM	
Air Face Velocity	0.4 to 0.6 m/s - 79 fpm to 118 fpm	
Voltage/Fequency	90-220 V / 50-60 Hz	
Power consumption	65 W	
Sash openings	<u>Hinged Sash</u>	
Structure	Corrosion resistant electro-galvanized steel coated with anti-acid polymer	
Side and front panels	Chemical resistant acrylic	
Filtration module	Polypropylene	

Equipment

Communication interface	Simple communication by audible and light pulses: air face velocity, automatic alarm to detect a filtration fault, ventilation settings, fan failure alarm
Filtration technology	1 column that can be configured to handle liquids, powders, or both
Carbon filtration for gases and vapours	Following filtration column configuration (see table above)
Particulate filtration for powders	Following filtration column configuration (see table above)
Internal lighting	LED lighting > 650 Lux
Anemometer	Air face velocity alarm
Chemical Listing	List of approved chemicals

Accessories

Work Surfaces	TRESPA® TOPLABPLUS, Glass or 304L Stainless Steel
Molecode	Detection sensor for : Type S, for solvents / Type A, for acids / Type F, for formaldehyde
Benches	Mobile (Mobicap) or fixed (Benchcap)
Particulate Pre-filter	Protects the main filter(s) from dust
Transparent Back Panel	Clear acrylic panel for easy viewing



Since 1968, Erlab has been a specialist, inventor and world leader in ductless, zero-emission filtering fume hoods for laboratories to provide total safety in chemical handling.

Erlab filtration

We provide technologies to protect laboratory staff from inhaling chemicals. This is made possible thanks to our Research and Development (R&D) department, which has continuously improved our filtration technology for more than 50 years. That's why, in 2009, we invented the ERLAB ABOVE label for tried and tested filtration technology.

The AFNOR NF X 15-211: 2009 standard

Erlab's filtration technology conforms to the NF X 15-211: 2009 standard, the industry's most demanding standard for molecular filtration, developed by a committee of independent scientists and specialized manufacturers.

This text imposes performance criteria linked to:

- Filtration efficiency
- · Containment efficiency
- Air face velocity
- · Documentation: chemical listing

The ESP program

A set of three services included with the purchase of each device designed to ensure your safety.

- eVallQuest Risk analysis Determination of protection needs Determination of ergonomic needs.
- Certified installation Total safety for handling. Va**l**iPass
- Ongoing monitoring Preventative and maintenance inspections Device reconfiguration based on **ValiGuard** protection needs - Development of handling.

Flex technology

The combination of molecular and particulate filtration technologies allows a single device to meet laboratories' protection needs. This innovation from Erlab's R&D department offers unprecedented flexibility, versatility and value. A single device can be reconfigured over time and easily reassigned to other applications.

Smart technology

Smart technology is a simple and innovative means of communication that improves safety. This technology uses a light and sound signal to indicate the user's level of protection. The advantages of the technology are:

- 1/ Light pulsation: Real-time communication via LED light pulses intuitively alerts the user to the device's operating status.
- 2/ Simplicity: One-touch activation.
- 3/ Detection system: The exclusive detection system continuously monitors filtration performance.
- 4/ Built-in monitoring: This service provides direct access to the status, settings and history of your device.

